

WINDOW TECHNOLOGY DOOR TECHNOLOGY AUTOMATIC ENTRANCE SYSTEMS BUILDING MANAGEMENT SYSTEMS








DOOR TECHNOLOGY - ORDER CATALOG | SECTION 03.1

GU-SECURY SH2 Door Lock & Lever Handle

Θ



4

Table of Contents





03.1

GU-SECURY SH2 Door Lock & Lever Handle

GU-SECURY SH2	
SH2 Door Lock	03.1. 3
SH2 Extension	03.1. 4
HANDLES	
Introduction	03.1. 5
Finishes for handle set program	03.1. 6
30mm Plate Series	
ALLEGRO Trim Kits	0318
TORINO Trim Kits	
VENICE Trim Kits	
45mm Plate Series	
CAPRI Trim Kits	
TORINO Trim Kits	
VENICE Trim Kits	03.1. 13
55mm Plate Series	
ROMA Trim Kits	03.1. 14
65mm Plate Series	
BERLINTrim Kits	
BERLIN Trim Kits	03.1. 16
ACCESSORIES	0211
Strike Plates	
Accessories	031 20

Wood Mount Displays03.1.2	9
---------------------------	---

FERCO

GU-SECURY SH2 Door Lock

with Latch, Deadbolt and 2 Hook Bolts





GU-SECURY SH2 Door Lock for Lever Handle

Description	Color	PU	Part Number
Door lock for 6' 8" doors with 45mm backset	Stainless Steel	5	6-33935-02-0-8B
Door lock for 8' doors with 45mm backset	Stainless Steel	5	6-33935-03-0-8B
Door lock for 6' 8" doors with 50mm backset	Stainless Steel	5	6-33935-04-0-8B
Door lock for 8' doors with 50mm backset	Stainless Steel	5	6-33935-05-0-8B
Door lock for 6' 8" doors with 60mm backset	Stainless Steel	5	6-33935-06-0-8B
Door lock for 8' doors with 60mm backset	Stainless Steel	5	6-33935-07-0-8B
* = Color PU = Packaging Unit			ickaging Unit

Get Hooked on Security!


GU-SECURY SH2 locking system activates by closing the door and lifting the handle upwards. This action will engage the hooks into the strike plates which enhances the weathersealing properties and provides maximum security. You then simply turn the key or the knob to allow the two hookbolts and deadbolt to extend into the strikeplates, securing the door in three positions

- 3-point, one piece locking system for 6' 8" and 8' doors
- Heavy duty mortise construction with reinforced lever return spring system
- Locking by US-cylinder with 90° turn of key or thumb-turn
- Lever controlled engaging and releasing of deadbolt, and two hook bolts
- Two hookbolt 1" (25mm) lock in an upward direction providing an anti-lift device
- 1" (25mm) increased resistance against pullout throw on deadbolt
- Non handed, latch with build-in failsafe (anti-slam) easily reversible
- 8mm square spindle
- 92mm centres (spindle to cylinder)
- Handle height variable (36" recommended)
- 16mm stainless steel faceplate with radius ends for easy installation and cleaner look
- Same hardware groove detail throughout our entire door lock program (jig, router base and bits available)
- Extension with additional lock point is available for doors taller than 8' (6-36062-04-0-8B)
- To be used with lever handle set (US-cylinder above handle)

SH2 Extension with Additional Hook Bolt



FERCO



Extension

Description	Color	PU	Part Number
525mm extension with rounded end	Stainless Steel	5	6-36062-04-0-8B
	* = Color	PU = Pa	ackaging Unit

- Steel horn with 1" (25mm) projection
- I6mm stainless steel faceplate with radius end for easy installation and cleaner look
- Additional locking point for doors taller than 8'
- To be used with GU-SECURY SH2 door Locks (6-33935-XX-0-8B)

Introduction



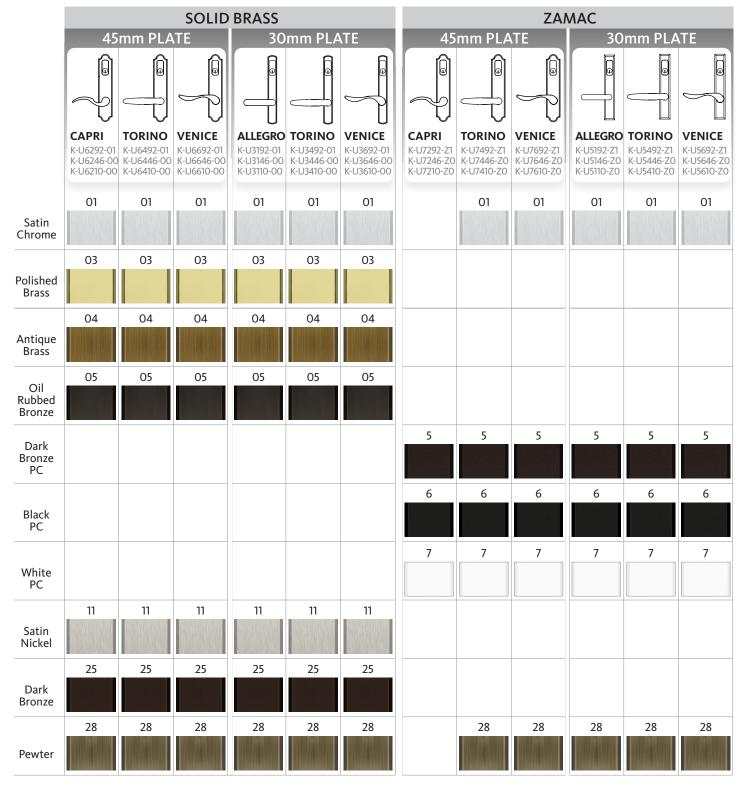
Ferco lever handle sets are uniquely designed to operate on multipoint door locks. Our handle sets withstand the rigourous everyday operational wear & tear of engaging or disengaging multiple lock points. **Our handle sets are designed for long term use!**

- **Patented handle snap-rings** allow for handles to be shipped non-handed. The manufacturer no longer has to worry about ordering left or right, and will save on inventory.
- Handle setscrews to fasten spindles combined with the snap-ring will ensure the handle will stay tight on the door for a long time.
- Self centering 8mm split Spindle to make sure it is always centered into the door.
- Longer Screw ports on escutcheons: Ferco has added an interior sleeve port that will guide the M5 mm screw straight to the opposing exterior screw port.
- Exterior O-ring on handle shaft to prevent water from entering around the exterior handle.
- Washers between handle and escutcheon making sure the handle operation is and remains smooth.
- Escutcheon Foam gasket to prevent air and cold.
- Rubber gasket (Order separately) to prevent air and water leakage around the exterior escutcheon.
- Schlage Cylinder with one tail for both 1 ¾" and 2 ¼" thick doors
- M5 handle set screws to fasten the escutcheons included in every handle set kit.
- Handle above cylinder or handle below cylinder option
- **FERCO handle sets available** in Solid Brass or economical zinc die-cast material with selections in many plate designs, lever styles and finishes.

Finishes For Handle Set Program

- US-Cylinder Above Handle






Colors on this document are graphic representation and may not be an exact match for the actual painted/plated hardware. For color selection, material samples are available on request.

Finishes For Handle Set Program

- US-Cylinder Above Handle





Colors on this document are graphic representation and may not be an exact match for the actual painted/plated hardware. For color selection, material samples are available on request.

ALLEGRO Handles & 30mm Plates



FERCO



Additional information

- Unassembled solid brass trim kits
- US-cylinder with standard 5 pins Schlage "C" keyway
- 90° locking with thumb-turn
- Self-centering 8mm spindle



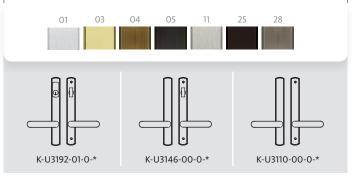
Additional information

- Unassembled zamac trim kits
- US-cylinder with standard 5 pins Schlage "C" keyway
- 90° locking with thumb-turn
- Self-centering 8mm spindle

ALLEGRO Solid brass Trim Kits

Description	PU	Part Number
Handle sets for active doors with US-cylinder	1	K-U3192-01-0-*
Handle sets for semi-active doors	1	K-U3146-00-0-*
Handle sets for fixed doors	1	K-U3110-00-0-*
* = Color	PU = Packaging Unit	

01 = Satin Chrome, 03 = Polished Brass, 04 = Antique Brass, 05 = Oil Rubbed Bronze, 11 = Satin Nickel, 25 = Dark Bronze, 28 = Pewter



- Stainless steel set screw on levers to secure spindle
- Patented handle clipping system
- Kit for 13/4" and 21/4" thick doors
- US-cylinder above handle

ALLEGRO Zamac Trim Kits

Description		PU	Part Number
Handle sets for active doo	ors with US-cylinder	1	K-U5192-Z1-0-*
Handle sets for semi-activ	ve doors	1	K-U5146-Z0-0-*
Handle sets for fixed door	ſS	1	K-U5110-Z0-0-*
	* = Color	PU = Pa	ckaging Unit
01 = Satin Chrome, 5 = Dark Bronze PC, 6 = Black PC, 7 = White PC, 28 = Pewter			
01	5 6 7	28	K-U5110-Z0-0-*

- Stainless steel set screw on levers to secure spindle
- Patented handle clipping system
- Kit for 1 3/4" and 2 1/4" thick doors
- US-cylinder above handle

TORINO Handles & 30mm Plates



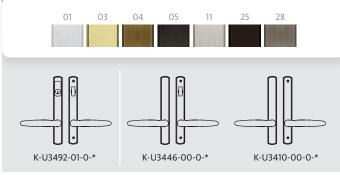
FERCO



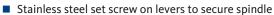
TORINO Solid brass Trim Kits

Description	PU	Part Number
Handle sets for active doors with US-cylinder	1	K-U3492-01-0-*
Handle sets for semi-active doors	1	K-U3446-00-0-*
Handle sets for fixed doors	1	K-U3410-00-0-*
* = Color	PU = Pa	Ackaging Unit

01 = Satin Chrome, 03 = Polished Brass, 04 = Antique Brass, 05 = Oil Rubbed Bronze, 11 = Satin Nickel, 25 = Dark Bronze, 28 = Pewter



- Additional information
- Unassembled solid brass trim kits
- US-cylinder with standard 5 pins Schlage "C" keyway
- 90° locking with thumb-turn
- Self-centering 8mm spindle

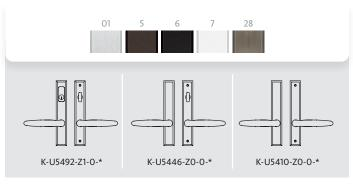


- Patented handle clipping system
- Kit for 1 3/4" and 2 1/4" thick doors
- US-cylinder above handle

TORINO Zamac Trim Kits

Description	PU	Part Number
Handle sets for active doors with US-cylinde	er 1	K-U5492-Z1-0-*
Handle sets for semi-active doors	1	K-U5446-Z0-0-*
Handle sets for fixed doors	1	K-U5410-Z0-0-*
* = Color	PU = Pa	ackaging Unit

01 = Satin Chrome, 5 = Dark Bronze PC, 6 = Black PC, 7 = White PC, 28 = Pewter



- Stainless steel set screw on levers to secure spindle
- Patented handle clipping system
- Kit for 1 3/4" and 2 1/4" thick doors
- US-cylinder above handle

Additional information

- Unassembled zamac trim kits
- US-cylinder with standard 5 pins Schlage "C" keyway
- 90° locking with thumb-turn
- Self-centering 8mm spindle

03.1.**9**

VENICE Handle & 30mm Plate



FERCO



Additional information

- Unassembled solid brass trim kits
- US-cylinder with standard 5 pins Schlage "C" keyway
- 90° locking with thumb-turn
- Self-centering 8mm spindle



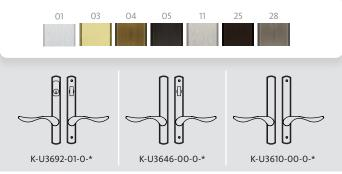
Additional information

- Unassembled zamac trim kits
- US-cylinder with standard 5 pins Schlage "C" keyway
- 90° locking with thumb-turn
- Self-centering 8mm spindle

VENICE Solid Brass Trim Kits

Description	PU	Part Number
Handle sets for active doors with US-cylinder	1	K-U3692-01-0-*
Handle sets for semi-active doors	1	K-U3646-00-0-*
Handle sets for fixed doors	1	K-U3610-00-0-*
* = Color	PU = Packaging Unit	

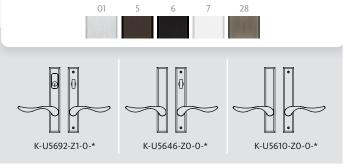
01 = Satin Chrome, 03 = Polished Brass, 04 = Antique Brass, 05 = Oil Rubbed Bronze, 11 = Satin Nickel. 25 = Dark Bronze. 28 = Pewter



- Stainless steel set screw on levers to secure spindle
- Patented handle clipping system
- Kit for 13/4" and 21/4" thick doors
- US-cylinder above handle

VENICE Zamac Trim Kits

Description	PU	Part Number
Handle sets for active doors with US-cylinder	1	K-U5692-Z1-0-*
Handle sets for semi-active doors	1	K-U5646-Z0-0-*
Handle sets for fixed doors	1	K-U5610-Z0-0-*
* = Color PU = Packaging Unit		
01 = Satin Chrome, 5 = Dark Bronze PC, 6 = Black PC, 7 = White PC, 28 = Pewter		



- Stainless steel set screw on levers to secure spindle
- Patented handle clipping system
- Kit for 1 3/4" and 2 1/4" thick doors
- US-cylinder above handle

CAPRI Handles & 45mm Plates




FERCO



Additional information

- Unassembled solid brass trim kits
- US-cylinder with standard 5 pins Schlage "C" keyway
- 90° locking with thumb-turn
- Self-centering 8mm spindle



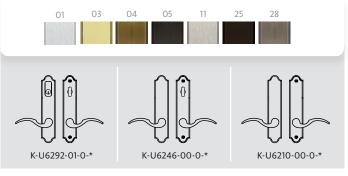
Additional information

- Unassembled zamac trim kits
- US-cylinder with standard 5 pins Schlage "C" keyway
- 90° locking with thumb-turn
- Self-centering 8mm spindle

CAPRI Solid Brass Trim Kits

Description	PU	Part Number	
Handle sets for active doors with US-cylinder	1	K-U6292-01-0-*	
Handle sets for semi-active doors	1	K-U6246-00-0-*	
Handle sets for fixed doors	1	K-U6210-00-0-*	
* = Color	PU = Packaging Unit		

01 = Satin Chrome, 03 = Polished Brass, 04 = Antique Brass, 05 = Oil Rubbed Bronze, 11 = Satin Nickel, 25 = Dark Bronze, 28 = Pewter



- Stainless steel set screw on levers to secure spindle
- Patented handle clipping system
- Kit for 13/4" and 21/4" thick doors
- US-cylinder above handle

CAPRI Zamac Trim Kits

Description		PU	Part Number
Handle sets for active door	rs with US-cylinder	1	K-U7292-Z1-0-*
Handle sets for semi-active	e doors	1	K-U7246-Z0-0-*
Handle sets for fixed doors	;	1	K-U7210-Z0-0-*
	* = Color	PU = P	ackaging Unit
5 = Dark Bronze PC, 6 = Black P	PC, 7 = White PC		
	5 6 7		
K-U7292-Z1-0-*	K-U7246-Z0-0-*		K-U7210-Z0-0-*

- Stainless steel set screw on levers to secure spindle
- Patented handle clipping system
- Kit for 1 3/4" and 2 1/4" thick doors
- US-cylinder above handle

TORINO Handles & 45mm Plates



FERCO



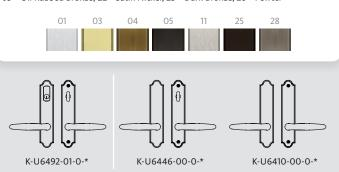
Additional information

- Unassembled solid brass trim kits
- US-cylinder with standard 5 pins Schlage "C" keyway
- 90° locking with thumb-turn
- Self-centering 8mm spindle

TORINO Solid Brass Trim Kits

Description	PU	Part Number		
Handle sets for active doors with US-cylinder	1	K-U6492-01-0-*		
Handle sets for semi-active doors	1	K-U6446-00-0-*		
Handle sets for fixed doors	1	K-U6410-00-0-*		
* = Color PU = Packaging Unit				
01 = Satin Chrome, 03 = Polished Brass, 04 = Antique B	rass.			

05 = Oil Rubbed Bronze, 11 = Satin Nickel, 25 = Dark Bronze, 28 = Pewter



- Stainless steel set screw on levers to secure spindle
- Patented handle clipping system
- Kit for 13/4" and 21/4" thick doors
- US-cylinder above handle



Additional information

- Unassembled zamac trim kits
- US-cylinder with standard 5 pins Schlage "C" keyway
- 90° locking with thumb-turn
- Self-centering 8mm spindle

TORINO Zamac Trim Kits

Description	PU	Part Number
Handle sets for active doors with US-cylinder	1	K-U7492-Z1-0-*
Handle sets for semi-active doors	1	K-U7446-Z0-0-*
Handle sets for fixed doors	1	K-U7410-Z0-0-*
* = Color	PU = Pa	ckaging Unit
01 = Satin Chrome, 5 = Dark Bronze, 6 = Black, 7 = Whit	e, 28 = Pe	ewter
01 5 6 7	28	L

- K-U7446-Z0-0-* K-U7410-Z0-0-*
- Stainless steel set screw on levers to secure spindle
- Patented handle clipping system
- Kit for 1 3/4" and 2 1/4" thick doors
- US-cylinder above handle

K-U7492-Z1-O-*

VENICE Handle & 45mm Plate



FERCO



Additional information

- Unassembled solid brass trim kits
- US-cylinder with standard 5 pins Schlage "C" keyway
- 90° locking with thumb-turn
- Self-centering 8mm spindle



Additional information

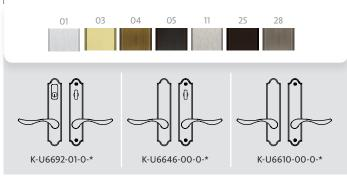
- Unassembled zamac trim kits
- US-cylinder with standard 5 pins Schlage "C" keyway
- 90° locking with thumb-turn
- Self-centering 8mm spindle

VENICE Solid Brass Trim Kits

Description	PU	Part Number
Handle sets for active doors with US-cylinder	1	K-U6692-01-0-*
Handle sets for semi-active doors	1	K-U6646-00-0-*
Handle sets for fixed doors	1	K-U6610-00-0-*
* = Color	PU = Pa	ckaging Unit

01 = Satin Chrome, 03 = Polished Brass, 04 = Antique Brass,

05 = Oil Rubbed Bronze, 11 = Satin Nickel, 25 = Dark Bronze, 28 = Pewter

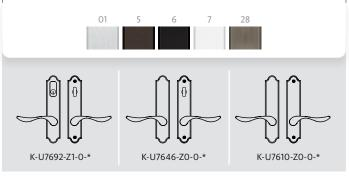


- Stainless steel set screw on levers to secure spindle
- Patented handle clipping system
- Kit for 13/4" and 21/4" thick doors
- US-cylinder above handle

VENICE Zamac Trim Kits

Description	PU	Part Number
Handle sets for active doors with US-cylinder	1	K-U7692-Z1-0-*
Handle sets for semi-active doors	1	K-U7646-Z0-0-*
Handle sets for fixed doors	1	K-U7610-Z0-0-*
* = Color	PU = Pa	ackaging Unit

01 = Satin Chrome, 5 = Dark Bronze PC, 6 = Black PC, 7 = White PC, 28 = Pewter



- Stainless steel set screw on levers to secure spindle
- Patented handle clipping system
- Kit for 13/4" and 21/4" thick doors
- US-cylinder above handle

Edition 11.2024

ROMA Handle & 55mm Plates



FERCO



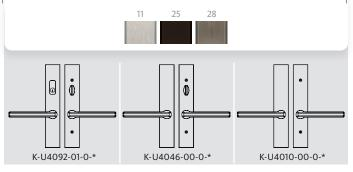
Additional information

- Unassembled solid brass trim kits
- US-cylinder with standard 5 pins Schlage "C" keyway
- 90° locking with thumb-turn
- Self-centering 8mm spindle

ROMA Solid Brass Trim Kits

Description		Part Number
Handle sets for active doors with US-cylinder	1	K-U4092-01-0-*
Handle sets for semi-active doors	1	K-U4046-00-0-*
Handle sets for fixed doors	1	K-U4010-00-0-*
* = Color	PU = Pa	ackaging Unit

11 = Satin Nickel, 25 = Dark Bronze, 28 = Pewter



- Stainless steel set screw on levers to secure spindle
- Patented handle clipping system
- Kit for 1 3/4" and 2 1/4" thick doors
- US-cylinder above handle
- Compatible with Danalock V3 and Tedee smart locks



Description		PU	Part Number
Handle sets for active doors w	vith US-cylinder	1	K-U9092-Z1-0-*
Handle sets for semi-active do	oors	1	K-U9046-Z0-0-*
Handle sets for fixed doors		1	K-U9010-Z0-0-*
	* = Color	PU = Pa	ackaging Unit
6 = Black PC	6		
K-U9092-Z1-0-*	K-U9046-Z0-0-*		K-U9010-Z0-0-*

- Stainless steel set screw on levers to secure spindle
- Patented handle clipping system
- Kit for 1 3/4" and 2 1/4" thick doors
- US-cylinder above handle
- Compatible with Danalock V3 and Tedee smart locks



- Unassembled zamac trim kits
- US-cylinder with standard 5 pins Schlage "C" keyway
- 90° locking with thumb-turn
- Self-centering 8mm spindle

BERLIN Handle & 65mm Plates

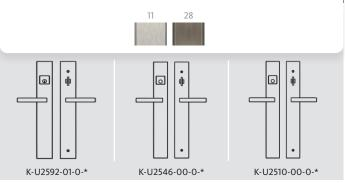




BERLIN Solid Brass Trim Kits

Description		PU	Part Number
Handle sets for active doors	with US-cylinder	1	K-U2592-01-0-*
Handle sets for semi-active of	loors	1	K-U2546-00-0-*
Handle sets for fixed doors		1	K-U2510-00-0-*
	* = Color	PU = Pa	ickaging Unit

11 = Satin Nickel, 28 = Pewter



Additional information

- Unassembled Solid Brass trim kits
- US-cylinder with standard 5 pins Schlage "C" keyway
- New snapping mechanism for the 90° locking with thumb-turn
- Self-centering 8mm spindle
- Stainless steel set screw on levers to secure spindle
- Patented handle clipping system
- Kit for 13/4" and 21/4" thick doors
- US-cylinder above handle
- Compatible with Danalock V3 and Tedee smart locks

- Active trim kits are converted to Semi-Active and Dummy using a pre-assembled cylinder plug and screw-in Dummy brackets (included in the kits)
- Minimum backset required: 50mm

<u>03</u> 1

BERLIN Handle & 65mm Plates



FERCO



BERLIN Zamac Trim Kits			
Description		PU	Part Number
Handle sets for active doors	with US-cylinder	1	K-U8592-Z1-0-*
Handle sets for semi-active of	loors	1	K-U8546-Z0-0-*
Handle sets for fixed doors		1	K-U8510-Z0-0-*
	* = Color	PU = Pa	ackaging Unit
5 = Dark Bronze PC, 6 = Black PC			
	5 6		
K-U8592-Z1-O-*	K-U8546-Z0-0-*		K-U8510-Z0-0-*

Additional information

- Unassembled Zamac trim kits
- US-cylinder with standard 5 pins Schlage "C" keyway
- New snapping mechanism for the 90° locking with thumb-turn
- Self-centering 8mm spindle
- Stainless steel set screw on levers to secure spindle
- Patented handle clipping system
- Kit for 1 3/4" and 2 1/4" thick doors
- US-cylinder above handle
- Compatible with Danalock V3 and Tedee smart locks

 Active trim kits are converted to Semi-Active and Dummy using a pre-assembled cylinder plug and screw-in Dummy brackets (included in the kits)

Minimum backset required: 50mm

Strike Plates





Top and Bottom Oval Strike Plate

Description	PU	Part Number
Hook bolt strike plate	10	9-C4776-00-0-*
* = Color	PU = Pa	ackaging Unit
03 = Polished Brass, 04 = Antique Brass, 5 = Dark Bro 11 = Satin Nickel, 25 = Dark Bronze, 28 = Pewter	1ze PC, 6 =	Black PC,
03 04 5 6 1	25	28

Additional information

- Solid brass or stainless steel
- Non-handed
- Two #8 x 5/8 FH/PH screws included
- For use with GU-SECURY SH2 door locks



Middle Strike Plate with Extended Lip

			÷
Description		PU	Part Number
Latch and deadbolt strike plate for 45mm (1 3/4") thick doors		10	9-C4777-45-0-*
Latch and deadbolt strike plate for 57mm (2 1/4") thick doors		10	9-C4777-57-0-*
	* = Color	PU = Pa	ackaging Unit
03 = Polished Brass, 04 = Antique E 11 = Satin Nickel, 25 = Dark Bronze	,	e PC, 6 =	Black PC,
03 04 5	6 11	25	28


- Solid brass or stainless steel
- Non-handed
- With clear protective film
- Available in handle matching finishes
- Two #8 x 5/8 FH/PH screws included
- For use with GU-SECURY SH2, S-Bolt, Automatic and mortise door locks

Strike Plates

for Door Lock







Bag of Strike Plates Description PU Part Number Bag of strike plates for 45mm (1 3/4") thick doors K-C4770-45-0-* 10 Bag of strike plates 10 K-C4770-57-0-* for 57mm (2 1/4") thick doors * = Color PU = Packaging Unit 03 = Polished Brass, 04 = Antique Brass, 5 = Dark Bronze PC, 6 = Black PC, 11 = Satin Nickel, 25 = Dark Bronze, 28 = Pewter 04 03 5 6 11 25 28


- Solid brass or stainless steel
- Bag contains:
 - 1 middle strike plate with extended lip and clear protective film
 - 2 top and bottom oval strike plates - 6 screws
- Non-handed
- Available in handle matching finishes
- For use with GU-SECURY SH2 door locks

Strike Plates

for Door Lock



FERCO



Middle Striker with Extended Lip

Description	PU	Part Number
Latch and deadbolt strike plate for 76mm (3") thick doors	10	9-C4717-59-0-*
* = Color	PU = Pa	ackaging Unit

8B = Stainless Steel, 6 = Black PC



Additional information

Made in stainless steel

- Non-handed
- Two #8 x 5/8 FH/PH screws not included
- For use with GU-SECURY SH2, S-Bolt, Automatic and mortise door locks

Accessories

for Door Lock



FERCO



Torx 15 T-Key			
Description	Color	PU	Part Number
Torx key	Steel	1	H-00346-15-0-0
	•	PU = Pa	ackaging Unit

Additional information

Used for connecting SH2 and Automatic extensions



Fastening Screws

Description	Color	PU	Part Number	
D1 screws	Stainless Steel	1000	9-C5362-32-0-8	
PU = Packaging Unit				

- Stainless steel lock fastening screws
- Type D1 with self-drilling spiral point and high duplex thread with "Quadrex" socket
- Sharp tip for quick drive



FERCO



Handle Set Color Chips

Description		PU	Part Number
Color chips		1	K-C4780-00-0-0
	* = Color	PU = Pa	ckaging Unit

01 = Satin Chrome, 03 = Polished Brass, 04 = Antique Brass, 05 = Oil Rubbed Bronze, 5 = Dark Bronze PC, 6 = Black PC, 7 = White PC, 11 = Satin Nickel, 25 = Dark Bronze, 28 = Pewter

01	03	04	05	5	6	7	11	25	28



Handle Extenders

Description					PU	F	Part Numb	er
Handle extenders					1	9	-C0695-00)-0-*
			* = Colo	or	PU =	Pack	aging Unit	
01 = Satin Chrome, 03 = Polished Brass, 04 = Antique Brass, 05 = Oil Rubbed Bronze, 5 = Dark Bronze, 6 = Black, 25 = Dark Bronze, 28 = Pewter								
01	03	04	05	5	6	25	28	
							E-MARINE - MARINE - 1	

Additional information

- Made of solid brass
- Use with our solid brass handle sets
- Extends 18mm



Fixing Plate for Dummy Trim Kits

, , , , , , , , , , , , , , , , , , ,		
Description	PU	Part Number
Fixing plate used for fixed door handle	50	9-U8210-00-0-3
	PU = Packaging Unit	

- Made of Zinc plated steel
- Bag of two dummy plates and four #6 x 5/8" FH/PH screws
- Included with Handle Dummy kits
- Part not required for Active & Semi-Active handles
- Fixing in the door






Fixing Plate for Dummy Trim Kits with 55 and 65mm plate

Description	PU	Part Number	
Fixing Plate for Dummy trim kits	1	K-C0973-00-0-0	
	PU = Packaging Unit		

Additional information

- Made of Zinc plated steel
- Bag of two dummy plates and six #6 x 5/8" PH screws
- Included with 55 and 65mm plate Handle Dummy Kits
- Part not required for active and semi-active handles
- Mounting in the plate



Dummy conversion kit

Description		PU	Part Number
Dummy conversion kit		1	K-C0971-00-0-*
* = Color		PU = Pa	ackaging Unit

11 = Satin Nickel, 25 = Dark Bronze



Additional information

- Made of Brass
- Bag of one dummy cylinder and one M4 x 10mm PH screw
- Pre-installed with dummy and semi-active handles with 65mm
- plate
- Part not required for active handles



Replacement Snap & Turn box

· ·			
Description	PU	Part Number	
Boitier Snap & Turn	1	K-C2057-00-0-0	
	PU = Packaging Unit		

- Bag of one box ans four M4 x 8mm FH/PH screws
- Included with handle sets with 65mm plate

Accessories

for Lever Handle





8mm Spindle					
Description		PU	Part Number		
8 x 8 x 120mm spindle for 41-57mm thick doors (1 spindle is supplied with door handle kit)	Zinc	10	9-U8100-20-0-8		
8 x 8 x 130mm spindle for 57-76mm thick doors	Zinc	10	9-U8100-30-0-8		
	* = Color	PU = Pa	ackaging Unit		



Re-cuttable M5 Screw

PU	Part Number
1	9-U2510-90-R-*
PU = P	ackaging Unit
	1

01 = Satin Chrome, 03 = Polished Brass, 04 = Antique Brass, 05 = Oil Rubbed Bronze, 5 = Dark Bronze, 6 = Black, 7 = White, 11 = Satin Nickel, 25 = Dark Bronze, 28 = Pewter

1 For 41-76 mm thick doors







Set Screw & Allen Key

,					
Description	Color	PU	Part Number		
M5 set screw (2 screws are included with door handle kit)	Stainless Steel	1	9-U6008-05-0-1		
Allen key 2.5 x 20 x 100mm (1 Allen key is supplied with door handle kit)	Black	1	9-C0955-10-0-0		
PU = Packaging Unit					





Description Color PU Part Number 48mm knob tail Black 1 K-C0600-48-0

48mm knob tail with snap rings	Black	1	K-C0600-48-0-0
72mm recutable knob tail with snap rings	Black	1	K-C0600-72-0-0
		PU = Pa	ckaging Unit


Additional information

Knob Tail Replacement Kits

- Knob tail made of tempered steel
- Used for semi-active handle trim kits
- 48 mm for doors from 1 ³/₄" to 2 ³/₄"
- 72mm recutable for doors from 2 ¾" to 3 5⁄8 "







Snap Rings						
Description	Color	PU	Part Number			
Snap ring	Black	1	9-C0645-02-0-6			
Snap ring – low profile	Black	1	9-C0645-03-0-6			
		PU = Pa	ackaging Unit			

	Washers			
	Description	Color	PU	Part Number
	Nylatron washer 0.25mm x 16mm (inner dia.)	Clear	1	9-C0647-25-0
	Nylatron washer 0.5mm x 16mm (inner dia.)	Clear	1	9-C0647-50-0-
	Nylatron washer 1.0mm x 16mm (inner dia.)	Clear	1	9-C0647-10-0-
			PU = P	ackaging Unit



"O" Ring						
Description	Color	PU	Part Number			
"O" ring 1.5mm x 16mm (inner dia.)	Black	1	9-C0953-00-0-6			
		PU = Pa	ackaging Unit			



- 1 For 41-57 mm thick doors with plate 30,45,55mm
- 2 For 41-57 mm thick doors with plate 65mm
- 3 For 41-76 mm thick doors

Cylinders Schlage "C" Keyway

Description	Color	PU	Part Number		
(1) Cylinder with 52mm tail and set of three keys	Zinc Brass Dark Bronze	1 1 1	6-C0971-52-0-1 6-C0971-52-0-3 6-C0971-52-0-25		
(2) Cylinder with 64mm tail and set of three keys	Zinc Dark Bronze	1 1	6-C0971-64-0-1 6-C0971-64-0-25		
3 Cylinder with 90 mm tail and set of three keys	Zinc Brass Dark Bronze	1 1 1	6-C0971-90-0-1 6-C0971-90-0-3 6-C0971-90-0-25		
PU = Packaging Unit					

Key Alike Cylinders Schlage "C" Keyway

Description	Color	PU	Part Number	
① Cylinder with 52mm tail and set of three keys	Zinc Brass Dark Bronze	1 1 1	6-C0971-52-9-1 6-C0971-52-9-3 6-C0971-52-9-25	
2 Cylinder with 64mm tail and set of three keys	Zinc Dark Bronze	1	6-C0971-64-9-1 6-C0971-64-9-25	
(3) Cylinder with 90mm tail and set of three keys	Zinc Brass Dark Bronze	1 1 1	6-C0971-90-9-1 6-C0971-90-9-3 6-C0971-90-9-25	
PU = Packaging Ur				



FERCO



Gasket 55mm
Gasket SSIIIII


Description	Color	PU	Part Number		
Gasket for active plate	Black	1	6-C0825-55-0-6		
Gasket for inactive plate	Black	1	6-C0826-55-0-6		
PU = Packaging Unit					

Additional information

 Not compatible with Dummy Handle fixing Plates K-C0973-00-0-0. To use this product in a dummy handle configuration, use fixing plates 6-C0800-03-0-0



FERCO



Gasket 45mm						
Description	Color	PU	Part Number			
Gasket for active plate	Black	1	6-C0825-00-0-6			
Gasket for inactive plate	Black	1	6-C0826-00-0-6			
		PU = P	ackaging Unit			

Accessories for Strike Plate



FERCO



Dust Cup with Edge – 25mm

Description	Color	PU	Part Number		
Plastic cup	Black	10 100 500	9-C4765-00-0-6 9-C4765-1C-0-6 9-C4765-5C-0-6		
PU = Packaging Unit					

Additional information

- Use for latch and 2 automatic latches (optional)
- Dimensions:

 - Length: 62mm Width: 19.5mm
 - Depth: 25.8mm



Dust Cup without Edge- 15mm

Description	Color	PU	Part Number
Plastic cup	Black	10 100 500	9-C4765-0A-0-6 9-C4765-1C-A-6 9-C4765-5C-A-6
		PU = Pa	ickaging Unit

Additional information

- Dimensions:
 - Length: 62mm
 - Width: 19.5mm
 - Depth: 16mm



Screws for Strike Plates								
Description				PU	Pa	rt Number		
#8 x 5/8" (16mm) screws				10	K-C	24763-16-6-*		
	* =	= Color		PU = Pa	ckag	ing Unit		
03 = Polished Brass, 04 = Antique Brass, 5 = Dark Bronze PC, 6 = Black PC, 11 = Satin Nickel, 25 = Dark Bronze, 28 = Pewter								
03 04	5	6	11	25		28		

- Bag of 6 screws for strike plates
- #8 x 5/8" FH/PH screws

Accessories for Construction





Construction Handle Set

Description	Color	PU	Part Number		
Construction handle	Black	25	K-C9250-25-0-6		
PU = Packaging Unit					

Additional information

- Reinforced nylon temporary door trim sets
- 8 x 8 x 90mm square spindle included
- 4.2 x 50mm screws included
- For 13/4" thick doors
- Locking/Unlocking from inside only



Construction Key

Description	Color	PU	Part Number
Construction key	Black	10	9-U0001-01-0-0
PU = Packaging Unit		ickaging Unit	

Additional information

The construction key is available for those who prefer to install the decorative hardware trim and lever sets on doors after the construction has been completed. Installing the escutcheon plates and levers in the final stage of construction prevents the decorative trim from becoming scratched or damaged.

The construction key has been designed to accommodate multipoint door hardware (8mm square), tilt-turn hardware (7mm square) and lift-slide hardware (10mm square).

Wood Mount Display

for Lever Handle



FERCO



Wood Mount Display with Lever Handles

Description		PU	Part Number
Wood mount display		1	6-C9618-00-0-*
	* = Color	PU = Pa	ackaging Unit

01 = Satin Chrome, 03 = Polished Brass, 04 = Antique Brass, 05 = Oil Rubbed Bronze, 5 = Dark Bronze PC, 6 = Black PC, 7 = White PC, 11 = Satin Nickel, 25 = Dark Bronze, 28 = Pewter



Additional information

- To be used with 30 and 45mm escutcheons and Capri, Torino, Allegro or Venice handles
- 7"x 7" x 17" 1/4 (17.75 cm x 17.75 cm x44 cm)





Handles Display with Lever Handles

Description	PU	Part Number
ROMA 55	1	K-C9608-A0-0-7
CAPRI	1	K-C9608-A2-0-7
TORINO 30	1	K-C9608-A4-0-7
BERLIN 65	1	K-C9608-A5-0-7
VENISE 45	1	K-C9608-A6-0-7
ALLEGRO 30	1	K-C9608-A8-0-7
Display Base	1	6-C9602-00-0-6
PU = Packaging Unit		

* Models in this table are also available in French.

Display delivered with wall mounted kit

The display base is an option to place the unit on a desk, to be ordered separately

21"1/2 x 32" x 12 " (53.2 cm x 80.25 cm x 30.5 cm)



WINDOW TECHNOLOGY DOOR TECHNOLOGY AUTOMATIC ENTRANCE SYSTEMS **BUILDING MANAGEMENT SYSTEMS**

HEAD OFFICE

Ferco Architectural Hardware Inc. 2000, Berlier St. Laval, QC H7L 4S4 Tel.: 450 973-1437 1 800 355-8810 Fax: 450 973-7661 ferco@ferco.ca

ONTARIO / WESTERN PROVINCES Tel.: 905 282-9588 1 800 668-5310 Fax: 905 282-9915

UNITED STATES		
Tel.:	1 800 927-1097	
Fax:	1 888 454-0161	

Securing technology for you

