

Securing technology for you











#### **Table of Contents**





# 03.1

# GU-SECURY SH2 Door Lock & Lever Handle

GU-SECURY SH2	
SH2 Door Lock	03.1. <b>5</b>
SH2 Extension	
HANDLES	
Introduction	
Finishes for handle set program	03.1. <b>8</b>
30mm Plate Series	
ALLEGRO Trim Kits	03.1. <b>10</b>
TORINO Trim Kits	
VENICE Trim Kits	
and the second second	
45mm Plate Series	
CAPRI Trim Kits	
TORINO Trim Kits	
VENICE Trim Kits	03.1. <b>15</b>
55mm Plate Series	
ROMA Trim Kits	03.1. <b>16</b>
Antique Handle & 40mm Plate Series	
VIKING Trim Kits	03.1. <b>17</b>
ROMANCE Trim Kits	
ACCESSORIES	
Strike Plates	03.1. <b>18</b>
Accessories	03.1. <b>21</b>
	22.5
Wood Mount Displays	03.1. <b>28</b>





## **GU-SECURY SH2 Door Lock**

with Latch, Deadbolt and 2 Hook Bolts









GU-SECURY SH2 Door Lock for Lever Handle			
Description	Color	PU	Part Number
Door lock for 6' 8" doors with 45mm backset	Stainless Steel	5	6-33935-02-0-8B
Door lock for 8' doors with 45mm backset	Stainless Steel	5	6-33935-03-0-8B
Door lock for 6' 8" doors with 50mm backset	Stainless Steel	5	6-33935-04-0-8B
Door lock for 8' doors with 50mm backset	Stainless Steel	5	6-33935-05-0-8B
Door lock for 6' 8" doors with 60mm backset	Stainless Steel	5	6-33935-06-0-8B
Door lock for 8' doors with 60mm backset	Stainless Steel	5	6-33935-07-0-8B
* = Color PU = Packaging Unit			ackaging Unit

#### **Get Hooked on Security!**

GU-SECURY SH2 locking system activates by closing the door and lifting the handle upwards. This action will engage the hooks into the strike plates which enhances the weathersealing properties and provides maximum security. You then simply turn the key or the knob to allow the two hookbolts and deadbolt to extend into the strikeplates, securing the door in three positions


- 3-point, one piece locking system for 6' 8" and 8' doors
- Heavy duty mortise construction with reinforced lever return spring system
- Locking by US-cylinder with 90° turn of key or thumb-turn
- Lever controlled engaging and releasing of deadbolt, and two hook bolts
- Two hookbolt 1" (25mm) lock in an upward direction providing an anti-lift device
- 1" (25mm) increased resistance against pullout throw on deadbolt
- Non handed, latch with build-in failsafe (anti-slam) easily reversible
- 8mm square spindle
- 92mm centres (spindle to cylinder)
- Handle height variable (36" recommended)
- 16mm stainless steel faceplate with radius ends for easy installation and cleaner look
- Same hardware groove detail throughout our entire door lock program (jig, router base and bits available)
- Extension with additional lock point is available for doors taller than 8' (6-36062-04-0-8B)
- To be used with lever handle set (US-cylinder above handle)


# **SH2 Extension**

## with Additional Hook Bolt









Extension			
Description	Color	PU	Part Number
525mm extension with rounded end	Stainless Steel	5	6-36062-04-0-8B
	* = Color	PU = Pa	ckaging Unit

- Steel horn with 1" (25mm) projection
- 16mm stainless steel faceplate with radius end for easy installation and cleaner look
- Additional locking point for doors taller than 8'
- To be used with GU-SECURY SH2 door Locks (6-33935-XX-0-8B)

# Introduction





**Ferco lever handle sets** are uniquely designed to operate on multipoint door locks. Our handle sets withstand the rigourous everyday operational wear & tear of engaging or disengaging multiple lock points. **Our handle sets are designed for long term use!** 


- **Patented handle snap-rings** allow for handles to be shipped non-handed. The manufacturer no longer has to worry about ordering left or right, and will save on inventory.
- Handle setscrews to fasten spindles combined with the snap-ring will ensure the handle will stay tight on the door for a long time.
- **Self centering 8mm split Spindle** to make sure it is always centered into the door.
- Longer Screw ports on escutcheons: Ferco has added an interior sleeve port that will guide the M5 mm screw straight to the opposing exterior screw port.
- Exterior O-ring on handle shaft to prevent water from entering around the exterior handle.
- Washers between handle and escutcheon making sure the handle operation is and remains smooth.
- Escutcheon Foam gasket to prevent air and cold.
- Rubber gasket (Order separately) to prevent air and water leakage around the exterior escutcheon.
- Schlage Cylinder with one tail for both 1 3/4" and 2 1/4" thick doors
- M5 handle set screws to fasten the escutcheons included in every handle set kit.
- Handle above cylinder or handle below cylinder option
- **FERCO handle sets available** in Solid Brass or economical zinc die-cast material with selections in many plate designs, lever styles and finishes.

# **Finishes For Handle Set Program**

- US-Cylinder Above Handle



FERCO



Colors on this document are graphic representation and may not be an exact match for the actual painted/plated hardware.


For color selection, material samples are available on request.

# **Finishes For Handle Set Program**

- US-Cylinder Above Handle







Colors on this document are graphic representation and may not be an exact match for the actual painted/plated hardware.

For color selection, material samples are available on request.

## **ALLEGRO Handles & 30mm Plates**







#### **Additional information**

- Unassembled solid brass trim kits
- US-cylinder with standard 5 pins Schlage "C" keyway
- 90° locking with thumb-turn
- Self-centering 8mm spindle

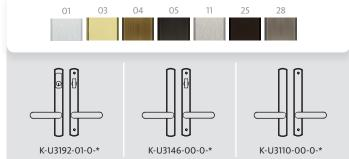


#### Additional information

- Unassembled zamac trim kits
- US-cylinder with standard 5 pins Schlage "C" keyway
- 90° locking with thumb-turn
- Self-centering 8mm spindle

#### 

01 = Satin Chrome, 03 = Polished Brass, 04 = Antique Brass, 05 = Oil Rubbed Bronze, 11 = Satin Nickel, 25 = Dark Bronze, 28 = Pewter



- Stainless steel set screw on levers to secure spindle
- Patented handle clipping system
- Kit for 13/4" and 21/4" thick doors
- US-cylinder above handle

ALLEGRO Zamac Trim Kits			
Description		PU	Part Number
Handle sets for active do	ors with US-cylinder	1	K-U5192-Z1-0-*
Handle sets for semi-acti	ve doors	1	K-U5146-Z0-0-*
Handle sets for fixed doo	rs	1	K-U5110-Z0-0-*
	* = Color	PU = Pa	ackaging Unit
01 = Satin Chrome, 5 = Dark I	Bronze PC, 6 = Black PC, 7	= White	PC, 28 = Pewter
01	5 6 7	28	
K-U5192-Z1-0-*	K-U5146-Z0-0-*		K-U5110-Z0-0-*

- Stainless steel set screw on levers to secure spindle
- Patented handle clipping system
- Kit for 13/4" and 21/4" thick doors
- US-cylinder above handle

## **TORINO Handles & 30mm Plates**



# FERCO



#### **Additional information**

- Unassembled solid brass trim kits
- US-cylinder with standard 5 pins Schlage "C" keyway
- 90° locking with thumb-turn
- Self-centering 8mm spindle



#### Additional information

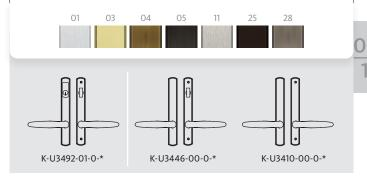
- Unassembled zamac trim kits
- US-cylinder with standard 5 pins Schlage "C" keyway
- 90° locking with thumb-turn
- Self-centering 8mm spindle

#### **TORINO Solid brass Trim Kits**

Description	PU	Part Number
Handle sets for active doors with US-cylinder	1	K-U3492-01-0-*
Handle sets for semi-active doors	1	K-U3446-00-0-*
Handle sets for fixed doors	1	K-U3410-00-0-*
* = Color	PU = Pa	ckaging Unit

01 = Satin Chrome, 03 = Polished Brass, 04 = Antique Brass,

05 = Oil Rubbed Bronze, 11 = Satin Nickel, 25 = Dark Bronze, 28 = Pewter

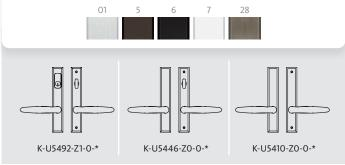


- Stainless steel set screw on levers to secure spindle
- Patented handle clipping system
- Kit for 13/4" and 21/4" thick doors
- US-cylinder above handle

#### **TORINO Zamac Trim Kits**

Description	PU	Part Number
Handle sets for active doors with US-cylinder	1	K-U5492-Z1-0-*
Handle sets for semi-active doors	1	K-U5446-Z0-0-*
Handle sets for fixed doors	1	K-U5410-Z0-0-*
* = Color	PU = Pa	ackaging Unit

01 = Satin Chrome, 5 = Dark Bronze PC, 6 = Black PC, 7 = White PC, 28 = Pewter



- Stainless steel set screw on levers to secure spindle
- Patented handle clipping system
- Kit for 13/4" and 21/4" thick doors
- US-cylinder above handle

## **VENICE Handle & 30mm Plate**



# FERCO



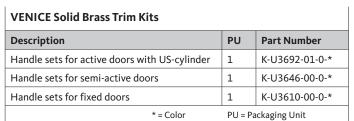
#### **Additional information**

- Unassembled solid brass trim kits
- US-cylinder with standard 5 pins Schlage "C" keyway
- 90° locking with thumb-turn
- Self-centering 8mm spindle

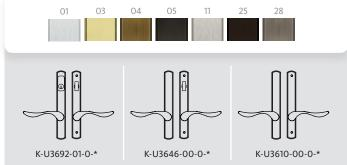


#### **Additional information**

- Unassembled zamac trim kits
- US-cylinder with standard 5 pins Schlage "C" keyway
- 90° locking with thumb-turn
- Self-centering 8mm spindle



01 = Satin Chrome, 03 = Polished Brass, 04 = Antique Brass, 05 = Oil Rubbed Bronze, 11 = Satin Nickel, 25 = Dark Bronze, 28 = Pewter



- Stainless steel set screw on levers to secure spindle
- Patented handle clipping system
- Kit for 13/4" and 21/4" thick doors
- US-cylinder above handle

**VENICE Zamac Trim Kits** 

Description		PU	Part Number
Handle sets for active do	ors with US-cylinder	1	K-U5692-Z1-0-*
Handle sets for semi-activ	ve doors	1	K-U5646-Z0-0-*
Handle sets for fixed doo	rs	1	K-U5610-Z0-0-*
	* = Color	PU = Pa	ackaging Unit
01 = Satin Chrome, 5 = Dark E	Bronze PC, 6 = Black PC, 7	= White	PC, 28 = Pewter
01	5 6 7	28	
K-U5692-Z1-0-*	K-U5646-Z0-0-*	÷ —	K-U5610-Z0-0-*

- Stainless steel set screw on levers to secure spindle
- Patented handle clipping system
- Kit for 13/4" and 21/4" thick doors
- US-cylinder above handle

## **CAPRI Handles & 45mm Plates**







#### **Additional information**

- Unassembled solid brass trim kits
- US-cylinder with standard 5 pins Schlage "C" keyway
- 90° locking with thumb-turn
- Self-centering 8mm spindle



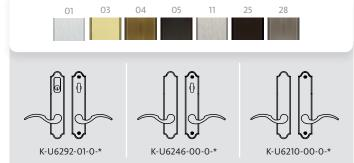
#### **Additional information**

- Unassembled zamac trim kits
- US-cylinder with standard 5 pins Schlage "C" keyway
- 90° locking with thumb-turn
- Self-centering 8mm spindle

#### **CAPRI Solid Brass Trim Kits**

Description	PU	Part Number
Handle sets for active doors with US-cylinder	1	K-U6292-01-0-*
Handle sets for semi-active doors	1	K-U6246-00-0-*
Handle sets for fixed doors	1	K-U6210-00-0-*
* = Color	PU = Packaging Unit	

01 = Satin Chrome, 03 = Polished Brass, 04 = Antique Brass, 05 = Oil Rubbed Bronze, 11 = Satin Nickel, 25 = Dark Bronze, 28 = Pewter

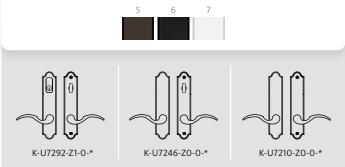


- Stainless steel set screw on levers to secure spindle
- Patented handle clipping system
- Kit for 13/4" and 21/4" thick doors
- US-cylinder above handle

#### **CAPRI Zamac Trim Kits**

Description	PU	Part Number
Handle sets for active doors with US-cylinder	1	K-U7292-Z1-0-*
Handle sets for semi-active doors	1	K-U7246-Z0-0-*
Handle sets for fixed doors		K-U7210-Z0-0-*
* = Color	PU = Packaging Unit	

5 = Dark Bronze PC, 6 = Black PC, 7 = White PC



- Stainless steel set screw on levers to secure spindle
- Patented handle clipping system
- Kit for 13/4" and 21/4" thick doors
- US-cylinder above handle

# **TORINO Handles & 45mm Plates**







#### **Additional information**

- Unassembled solid brass trim kits
- US-cylinder with standard 5 pins Schlage "C" keyway
- 90° locking with thumb-turn
- Self-centering 8mm spindle

TORINO Solid Brass Trim Kits				
Description		PU	Part Number	
Handle sets for active doors	with US-cylinder	1	K-U6492-01-0-*	
Handle sets for semi-active of	doors	1	K-U6446-00-0-*	
Handle sets for fixed doors		1	K-U6410-00-0-*	
	* = Color	PU = Pa	ackaging Unit	
01 = Satin Chrome, 03 = Polished Brass, 04 = Antique Brass, 05 = Oil Rubbed Bronze, 11 = Satin Nickel, 25 = Dark Bronze, 28 = Pewter				
01 03	04 05 11	25	28	
K-U6492-01-0-*	K-U6446-00-0-*	o	K-U6410-00-0-*	

- Stainless steel set screw on levers to secure spindle
- Patented handle clipping system
- Kit for 13/4" and 21/4" thick doors
- US-cylinder above handle



- Unassembled zamac trim kits
- US-cylinder with standard 5 pins Schlage "C" keyway
- 90° locking with thumb-turn
- Self-centering 8mm spindle

TORINO Zamac Trim Kits			
Description	PU	Part Number	
Handle sets for active doors with US-cylinder	1	K-U7492-Z1-0-*	
Handle sets for semi-active doors	1	K-U7446-Z0-0-*	
Handle sets for fixed doors	1	K-U7410-Z0-0-*	
* = Color	PU = Pa	ackaging Unit	
01 = Satin Chrome, 5 = Dark Bronze, 6 = Black, 7 = Whit	e, 28 = Pe	ewter	
01 5 6 7	28		
K-U7492-Z1-0-*  K-U7446-Z0-0-*	) <u> </u>	K-U7410-Z0-0-*	

- Stainless steel set screw on levers to secure spindle
- Patented handle clipping system
- Kit for 13/4" and 21/4" thick doors
- US-cylinder above handle

## **VENICE Handle & 45mm Plate**



K-U6610-00-0-\*

# FERCO



#### **Additional information**

- Unassembled solid brass trim kits
- US-cylinder with standard 5 pins Schlage "C" keyway
- 90° locking with thumb-turn
- Self-centering 8mm spindle



#### **Additional information**

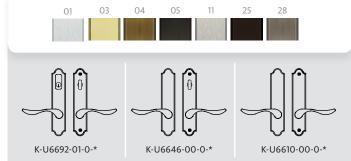
- Unassembled zamac trim kits
- US-cylinder with standard 5 pins Schlage "C" keyway
- 90° locking with thumb-turn
- Self-centering 8mm spindle

VENICE Solid Brass Trim KitsDescriptionPUPart NumberHandle sets for active doors with US-cylinder1K-U6692-01-0-\*Handle sets for semi-active doors1K-U6646-00-0-\*

\* = Color PU = Packaging Unit

1

- 01 = Satin Chrome, 03 = Polished Brass, 04 = Antique Brass,
- 05 = Oil Rubbed Bronze, 11 = Satin Nickel, 25 = Dark Bronze, 28 = Pewter



- Stainless steel set screw on levers to secure spindle
- Patented handle clipping system
- Kit for 13/4" and 21/4" thick doors
- US-cylinder above handle

Handle sets for fixed doors

VENICE Zamac Trim Kits			
Description	PU	Part Number	
Handle sets for active doors with US-cylinder	1	K-U7692-Z1-0-*	
Handle sets for semi-active doors	1	K-U7646-Z0-0-*	
Handle sets for fixed doors	1	K-U7610-Z0-0-*	
* = Color	PU = Pa	ckaging Unit	
01 = Satin Chrome, 5 = Dark Bronze PC, 6 = Black PC, 7	= White	PC, 28 = Pewter	
01 5 6 7	28		
K-U7692-Z1-0-*  K-U7646-Z0-0-*	) U	K-U7610-Z0-0-*	

- Stainless steel set screw on levers to secure spindle
- Patented handle clipping system
- Kit for 13/4" and 21/4" thick doors
- US-cylinder above handle

## **ROMA Handle & 55mm Plates**








#### **Additional information**

- Unassembled solid brass trim kits
- US-cylinder with standard 5 pins Schlage "C" keyway
- 90° locking with thumb-turn
- Self-centering 8mm spindle



- Unassembled zamac trim kits
- US-cylinder with standard 5 pins Schlage "C" keyway
- 90° locking with thumb-turn
- Self-centering 8mm spindle



- Stainless steel set screw on levers to secure spindle
- Patented handle clipping system
- Kit for 13/4" and 21/4" thick doors
- US-cylinder above handle
- Compatible with Danalock V3 smart lock

ROMA Zamac Trim Kits					
Description		PU	Part Number		
Handle sets for active doors	with US-cylinder	1	K-U9092-Z1-0-*		
Handle sets for semi-active doors			K-U9046-Z0-0-*		
Handle sets for fixed doors	1	K-U9010-Z0-0-*			
Handle sets for smart lock	1	K-U9092-D0-0-*			
	* = Color	PU = P	ackaging Unit		
6 = Black PC	6				
K-U9092-Z1-0-*	K-U9046-Z0-0-*	= =	K-U9010-Z0-0-*		

- Stainless steel set screw on levers to secure spindle
- Patented handle clipping system
- Kit for 13/4" and 21/4" thick doors
- US-cylinder above handle
- Compatible with Danalock V3 smart lock

# **VIKING – ROMANCE Handles & 40mm Plates**









Description		PU	Part Number
Handle sets for active door	rs with US-cylinder	1	K-C9718-US-0-*
Handle sets HA for active of cylinder	doors with US-	1	K-C9708-US-0-*
Handle sets for semi-active	1	K-C9708-46-0-*	
Handle sets for fixed doors	1	K-C9708-00-0-*	
	* = Color	PU = P	ackaging Unit
6 = Black, 08 = Pewter	6 08		
K-C9718-US-0-*	K-C9708-46-0-*		K-C9708-00-0-*

- Unassembled trim kits
- US-cylinder with standard 5 pins Schlage "C" keyway
- 90° locking with thumb-turn
- 8mm spindle
- Stainless steel set screw on levers to secure spindle
- Kit for 1 3/4" and 2 1/4" thick doors
- US-cylinder above and below handle



ROMANCE Trim Kits			
Description		PU	Part Number
Handle sets for active doors	with US-cylinder	1	K-C9719-US-0-*
Handle sets HA for active d cylinder	oors with US-	1	K-C9709-US-0-*
Handle sets for semi-active	doors	1	K-C9709-46-0-*
Handle sets for fixed doors		1	K-C9709-00-0-*
	* = Color	PU = Pa	nckaging Unit
6 = Black, 08 = Pewter	6 08		
K-C9719-US-O-*	K-C9709-46-0-*		K-C9709-00-0-*

# **Strike Plates**

## for Door Lock








Hook bolt s	triko n							umber
	tilke p	late				10	9-C477	6-00-0-*
			*	= Color		PU = Pa	ckaging L	Jnit
03 = Polished 11 = Satin Ni	,			,		e PC, 6 =	Black PC,	
	03	04	5	6	11	25	28	

#### **Additional information**

- Solid brass or stainless steel
- Non-handed
- Two #8 x 5/8 FH/PH screws included
- For use with GU-SECURY SH2 door locks





Middle Strike Plate with Extended Lip		
Description	PU	Part Number
Latch and deadbolt strike plate for 45mm (1 3/4") thick doors	10	9-C4777-45-0-*
Latch and deadbolt strike plate for 57mm (2 1/4") thick doors	10	9-C4777-57-0-*
* = Color	PU = Pa	ackaging Unit
03 = Polished Brass, 04 = Antique Brass, 5 = Dark Bron. 11 = Satin Nickel, 25 = Dark Bronze, 28 = Pewter	ze PC, 6 =	Black PC,
03 04 5 6 11	25	28

- Solid brass or stainless steel
- Non-handed
- With clear protective film
- Available in handle matching finishes
- Two #8 x 5/8 FH/PH screws included
- For use with GU-SECURY SH2, S-Bolt, Automatic and mortise door locks

# **Strike Plates**

## for Door Lock









Bag of Strike Plates			
Description		PU	Part Number
Bag of strike plates for 45mm (1 3/4") thick doors		10	K-C4770-45-0-*
Bag of strike plates for 57mm (2 1/4") thick doors		10	K-C4770-57-0-*
	* = Color	PU = Pa	ackaging Unit
03 = Polished Brass, 04 = Antique B 11 = Satin Nickel, 25 = Dark Bronze	,	onze PC, 6 =	Black PC,
03 04 5	6	11 25	28
			100

- Solid brass or stainless steel
- Bag contains:
  - 1 middle strike plate with extended lip and clear protective film
     2 top and bottom oval strike plates

  - 6 screws
- Non-handed
- Available in handle matching finishes
- For use with GU-SECURY SH2 door locks

# **Strike Plates**

for Door Lock







Description		PU	Part Number
Latch and deadbolt strike p 76mm (3") thick doors	late for	10	9-C4717-59-0-*
	* = Color	PU = P	ackaging Unit
8B = Stainless Steel			
	8B		

- Made in stainless steel
- Non-handed
- Two #8 x 5/8 FH/PH screws included
- For use with GU-SECURY SH2, S-Bolt, Automatic and mortise door locks

## for Door Lock







Torx 15 T-Key			
Description	Color	PU	Part Number
Torx key	Steel	1	H-00346-15-0-0
	* = Color	PU = Pa	ackaging Unit

#### **Additional information**

■ Used for connecting SH2 and Automatic extensions



Fastening Screws			
Description	Color	PU	Part Number
D1 screws	Stainless Steel	1000	9-C5362-32-0-8
	* = Color	PU = Pa	ckaging Unit

- Stainless steel lock fastening screws
- Type D1 with self-drilling spiral point and high duplex thread with "Quadrex" socket
- Sharp tip for quick drive

## for Lever Handle



# FERCO



Description	on					PU	J	Part Nu	mber
Color chip	s					1		K-C4780	0-00-0-0
* = Color PU = Pa						kaging U	nit		
01 = Satin C	,			,			,		
5 = Dark Bro 28 = Pewter		, 6 = Blad	CK PC, /	= wnite	PC, 11 =	Satilli	vickei	, 23 – Dai	k Bronze,



Description					PU	Part Number	
Handle exten	nders				1	9-C0695-00-0-*	
			* = Color			Packaging Unit	
01 = Satin Chrome, 03 = Polished Brass, 04 = Antique Brass, 05 = Oil Rubbed Bronze, 25 = Dark Bronze, 28 = Pewter							
		03	04	05	25	28	

#### **Additional information**

- Made of solid brass
- Use with our solid brass handle sets
- Extends 18mm




Fixing Plate for Dummy Trim Kits		
Description	PU	Part Number
Fixing plate used for fixed door handle	50	9-U8210-00-0-3
* = Color	PU = Pa	ackaging Unit

- Made of Zinc plated steel
- Bag of two dummy plates and four #6 x 5/8" FH/PH screws

#### for Lever Handle







8mm Spindle				
Description		PU	Part Number	
8 x 8 x 120mm spindle for 41-57mm thick doors (1 spindle is supplied with door handle kit)	Zinc	10	9-U8100-20-0-8	
8 x 8 x 130mm spindle for 57-76mm thick doors	Zinc	10	9-U8100-30-0-8	
	* = Color	PU = Pa	ckaging Unit	



1 For 41-76 mm thick doors

#### Re-cuttable M5 Screw

Description	PU	Part Number
1)M5 x 90mm screws (2 screws are supplied with door handle kit)	1	9-U2510-90-R-*
* = Color	PU = Pa	ckaging Unit

01 = Satin Chrome, 03 = Polished Brass, 04 = Antique Brass, 05 = Oil Rubbed Bronze, 5 = Dark Bronze, 6 = Black, 7 = White, 11 = Satin Nickel, 25 = Dark Bronze, 28 = Pewter







# Set Screw & Allen Key

Description	Color	PU	Part Number
M5 set screw (2 screws are included with door handle kit)	Stainless Steel	1	9-U6008-05-0-1
Allen key 2.5 x 20 x 100mm (1 Allen key is supplied with door handle kit)	Black	1	9-C0955-10-0-0
	* - Color	DII - Da	ockaging Unit





## **Knob Tail Replacement Kits**

Description	Color	PU	Part Number
48mm knob tail with snap rings	Black	1	K-C0600-48-0-0
72mm recutable knob tail with snap rings	Black	1	K-C0600-72-0-0
	* = Color	PU = Pa	ackaging Unit

- Knob tail made of tempered steel
- Used for semi-active handle trim kits
- 48 mm for doors from 1 ¾" to 2 ¾"
- 72mm recutable for doors from 2 ¾" to 3 5/8"

## for Lever Handle



# FERCO





Snap Rings				
Description	Color	PU	Part Number	
Snap ring	Black	1	9-C0645-02-0-6	
Snap ring – low profile	Black	1	9-C0645-03-0-6	
	* = Color	PU = Pa	ackaging Unit	



Washers			
Description	Color	PU	Part Number
Nylatron washer 0.25mm x 16mm (inner dia.)	Clear	1	9-C0647-25-0-0
Nylatron washer 0.5mm x 16mm (inner dia.)	Clear	1	9-C0647-50-0-0
Nylatron washer 1.0mm x 16mm (inner dia.)	Clear	1	9-C0647-10-0-0
	* = Color	PU = Pa	ackaging Unit



"O" Ring			
Description	Color	PU	Part Number
"O" ring 1.5mm x 16mm (inner dia.)	Black	1	9-C0953-00-0-6
	* = Color	PU = Pa	ackaging Unit



- 1 For 41-57 mm thick doors
- 2 For 41-76 mm thick doors

Cylinders Schlage "C" Keyway			
Description	Color	PU	Part Number
Cylinder with 52mm tail and set of three keys	Zinc Brass Dark Bronze	1 1 1	6-C0971-52-0-1 6-C0971-52-0-3 6-C0971-52-0-25
② Cylinder with 90 mm tail and set of three keys	Zinc Brass Dark Bronze	1 1 1	6-C0971-90-0-1 6-C0971-90-0-3 6-C0971-90-0-25
	* = Color	PU = Pa	ackaging Unit

Key Alike Cylinders Schlage "C" Keyway			
Description	Color	PU	Part Number
① Cylinder with 52mm tail and set of three keys	Zinc Brass Dark Bronze	1 1 1	6-C0971-52-9-1 6-C0971-52-9-3 6-C0971-52-9-25
② Cylinder with 90mm tail and set of three keys	Zinc Brass Dark Bronze	1 1 1	6-C0971-90-9-1 6-C0971-90-9-3 6-C0971-90-9-25
	* = Color	PU = Pa	ackaging Unit

## for Lever Handle







Gasket 55mm				
Description	Color	PU	Part Number	
Gasket for active plate	Black	1	6-C0825-55-0-6	
Gasket for inactive plate	Black	1	6-C0826-55-0-6	
	* = Color	PU = Pa	ackaging Unit	

## for Strike Plate



# FERCO







Dust Cup – 25mm			
Description	Color	PU	Part Number
Plastic cup	Black	10 100 500	9-C4765-00-0-6 9-C4765-1C-0-6 9-C4765-5C-0-6
	* = Color	PU = P	ackaging Unit

#### **Additional information**

- Use for latch and 2 automatic latches (optional)
- Dimensions: - Length: 62mm - Width: 19.5mm - Depth: 25.8mm

Dust Cup – 15mm			
Description	Color	PU	Part Number
Plastic cup	Black	10 100 500	9-C4765-0A-0-6 9-C4765-1C-A-6 9-C4765-5C-A-6
	* = Color	PU = P	ackaging Unit

#### **Additional information**

■ Dimensions:

- Length: 62mm - Width: 19.5mm - Depth: 16mm

Description				PU	Part Number		
#8 x 5/8" (16mm) s	crews			10	K-C4763-16-6-*		
		* = Color		PU = Pa	ckaging Unit		
03 = Polished Brass, 04 = Antique Brass, 5 = Dark Bronze PC, 6 = Black PC, 11 = Satin Nickel, 25 = Dark Bronze, 28 = Pewter							
		5 6	11	25	28		

- Bag of 6 screws for strike plates
- #8 x 5/8" FH/PH screws

#### for Construction







Construction Handle Set					
Description	Color	PU	Part Number		
Construction handle	Black	25	K-C9250-25-0-6		
	* = Color	PU = Pa	PU = Packaging Unit		

#### **Additional information**

- Reinforced nylon temporary door trim sets
- 8 x 8 x 90mm square spindle included
- 4.2 x 50mm screws included
- For 13/4" thick doors
- Locking/Unlocking from inside only



Construction Key				
Description	Color	PU	Part Number	
Construction key	Black	10	9-U0001-01-0-0	
	* = Color	PU = Pa	PU = Packaging Unit	

#### **Additional information**

The construction key is available for those who prefer to install the decorative hardware trim and lever sets on doors after the construction has been completed. Installing the escutcheon plates and levers in the final stage of construction prevents the decorative trim from becoming scratched or damaged.

The construction key has been designed to accommodate multipoint door hardware (8mm square), tilt-turn hardware (7mm square) and lift-slide hardware (10mm square).


# **Wood Mount Display**

for Lever Handle









#### **Additional information**

 To be used with 30 and 45mm escutcheons and Capri, Torino, Allegro or Venice handles **HEAD OFFICE** 

ferco@ferco.ca

Ferco Architectural Hardware Inc. 2000, Berlier St. Laval, QC H7L 4S4 Tel.: 450 973-1437 1 800 355-8810 Fax: 450 973-7661

ONTARIO / WESTERN PROVINCES

905 282-9588 1 800 668-5310 Fax: 905 282-9915 UNITED STATES

Tel.: 1 800 927-1097 1 888 454-0161 Edition 05.2022 | Printed in Canada

www.ferco.ca





